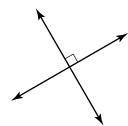
Points, Lines, and Planes

Use geometric terms to describe what is shown. Be as specific as possible.

1.



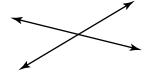
2.



3.

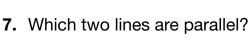


4.



For **5–7**, use the diagrams to the right.

- 5. Name two lines.
- 6. Name two lines that are perpendicular.



- $\mathbf{A} \stackrel{\longleftrightarrow}{HK} \text{ and } \stackrel{\longleftrightarrow}{\iiint}$
- **C** \overrightarrow{HJ} and \overrightarrow{JK}
- **B** \overrightarrow{HJ} and \overrightarrow{JL} **D** \overrightarrow{HJ} and \overrightarrow{LM}
- 8. Writing to Explain Describe a point.

